LOVELL HOMES

PRESENTS



PENDLETON



PENDLETON

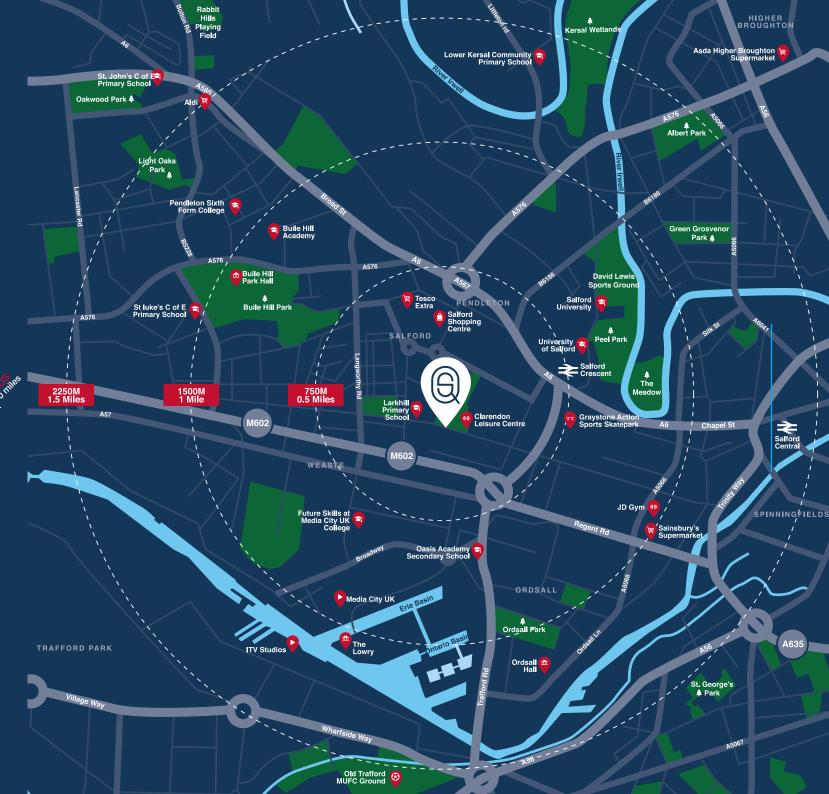
Spinners Quarter is the next exciting stage in the transformation of Pendleton in the heart of Salford. Offering a superb choice of 2, 3 and 4 bedroom contemporary homes, there is something to suit every taste and budget. So, whether you're a first-time buyer wanting to make your first step onto the property ladder an impressive one or a family looking for more space and a home that has it all, this development is sure to tick every box. And then some.

Just as impressive as the homes on offer at Spinners Quarter is its location. Set a short walk from the centre of town, it has a park on either side and a primary school across the road. Just as easily accessible is the waterfront destination of Salford Quays with its big-city-attraction packed into one spectacular square mile.

Ideally Located

Life at Spinners Quarter is anything but dull. In fact, there is so much to see and do on your doorstep, you'll always be spoilt for choice.







To guarantee a quality finish for your home we have partnered with some of the most sought-after brands in interiors, such as Mira and Symphony to name a few.

10-year NHBC warranty
Gas central heating

Kitchen

- Fully fitted Symphony kitchens^
- Stainless steel sink with mixer tap
- Brushed steel oven
- · Brushed steel gas hob
- Stainless steel splashback to hob
- Chimney hood
- · Integrated fridge freezer
- Integrated dishwasher to 4 beds only

Cloakroom

- White contemporary sanitaryware
- Chrome fittings
- Ceramic splash back tiling^

Bathroom

- · White contemporary sanitaryware
- Chrome fittings
- Ceramic wall tiling^
- Chrome towel rail to 3 & 4 beds only

En-Suite

- · White contemporary sanitaryware
- Chrome fittings
- Mira shower
- Ceramic tiling to shower cubicle^
- · Ceramic tiling splashback to wash hand basin^
- Chrome towel rail to 4 beds only

Decoration

- White satinwood finish to internal joinery
- · White emulsion ceilings and walls
- White finish to internal doors

External Windows and Doors

- Oak front door
- Dark grey UPVC double-glazed windows
- Dark grey UPVC rear door and French doors

External Finishes

- Turf and planting to front garden*
- Timber fencing to rear boundaries*
- Paved patio area to rear*

Lighting

- · Chrome downlights to kitchen
- Chrome downlights to bathroom to 3 & 4 beds only
- Chrome downlights to en-suite to 4 beds only
- · Pendant light fitting to all other rooms

Electrical

- · White sockets and switches
- TV socket to living room and bedroom 1
- BT socket to living room and bedroom 1
- Mains powered smoke detectors to all floors
- Wired chrome door bell









2 bedroom homes:



Singleton

Plots. 1, 2, 3, 4, 5, 6, 7, 8, 111, 112, 113, 114,



Pendleton

Plots. 43, 44, 45, 46, 47, 60, 61, 62, 90, 91, 92, 93, 122, 123, 124

3 bedroom homes:



Daley

Plots. 16, 17, 18, 19, 58, 59, 84, 85, 86, 87, 102, 103, 104, 105, 106, 107, 108, 109, 110, 115, 116, 117, 118, 119, 120, 121, 125, 126, 127



Lansdown

Plots. 10, 32, 33, 34, 35, 36, 37, 38, 39, 40, 41, 42, 49, 50, 55, 56, 73, 74, 75, 78, 79, 80, 94, 95



Leaside

Plots. 9, 48, 57



Donley

Plots. 11, 12, 13, 14, 15, 22, 23, 24, 25, 63, 64, 65, 66, 81, 82, 83, 96, 97, 98, 99



Harley

Plots. 20, 21, 88, 89

4 bedroom homes:



Plot. 51, 52, 53, 54, 67, 68, 69, 70, 71, 72, 76, 77



Lapford

Plots. 26, 27, 28, 29, 30, 31, 100, 101



Together housing



Sales Arena

This development layout plan depicts the intended layout and development mix at the time of going to press, however those intentions may change and a purchaser cannot rely on the details shown on this plan. Any queries should be raised through the conveyancing process in the usual way.





Singleton

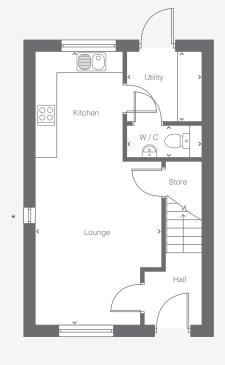
2 Bedroom

Ground Floor

Kitchen / Lounge	3550 x 7590	11'8" x 24'11"
Utility	2040 x 1810	6'8" x 5'11"
WC	2040 x 920	6'8" x 3'0"

First Floor

Bedroom 1	4560 x 3370	14'11" x 11'1"
Bedroom 2	2350 x 4060	7'9" x 13'4"
Bathroom	2050 x 2000	6'9" x 6'7"





Ground Floor

First Floor

Please note: >

Denotes points between which measurements are given.

Dimensions stated are within 50mm (2") but should not be used as a basis for furnishings, furniture or appliance spaces etc. Dimensions for such purposes must be verified against actual site measurements. Please note the handing of plots may vary from the floor plans shown. Please check individual plot details with our sales team.





^{*} Gable windows to plots 1, 8 and 114



Pendleton

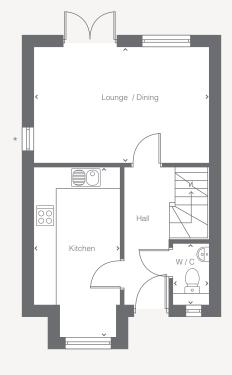
2 Bedroom

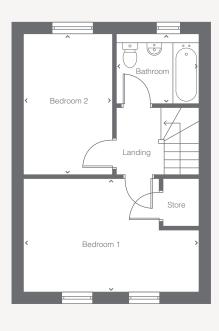
Ground Floor

Lounge / Dining	4630 x 3250	15'2" x 10'8"
Kitchen	2360 x 4610	7'9" x 15'2"
WC	900 x 1610	2'11" x 5'3"

First Floor

Bedroom 1	4900 x 3080	16'1" x 10'1"
Bedroom 2	2500 x 3910	8'2" x 12'10"
Bathroom	2290 x 1910	7'6" x 6'3"





Ground Floor

First Floor

Please note: >

Denotes points between which measurements are given.

Dimensions stated are within 50mm (2") but should not be used as a basis for furnishings, furniture or appliance spaces etc. Dimensions for such purposes must be verified against actual site measurements. Please note the handing of plots may vary from the floor plans shown. Please check individual plot details with our sales team.



^{*} Gable windows to plot 43 only.



Daley

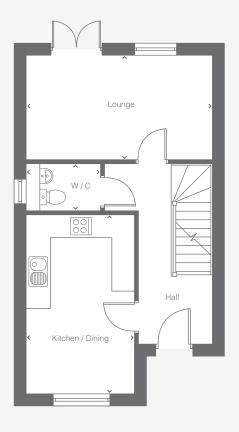
3 Bedroom

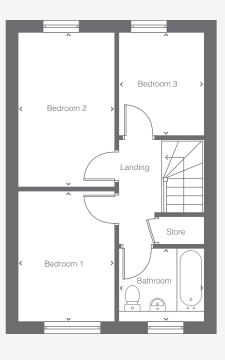
Ground Floor

Kitchen / Dining	2790 x 4600 (min)	9'2" x 15'1" (min)
Lounge	4900 x 2790 (min)	16'0" x 9'2" (min)
WC	1880 x 1350 (min)	6'2" x 4'5" (min)

First Floor

Bedroom 1	2500 x 3430 (min)	8'2" x 11'3" (min)
Bedroom 2	2500 x 4120 (min)	8'2" x 13'6" (min)
Bedroom 3	2250 x 2800 (min)	7'4" x 9'2" (min)
Bathroom	2240 x 1850 (min)	7'4" x 6'1" (min)





Ground Floor

First Floor

Please note: >

Denotes points between which measurements are given.

Dimensions stated are within 50mm (2") but should not be used as a basis for furnishings, furniture or appliance spaces etc. Dimensions for such purposes must be verified against actual site measurements. Please note the handing of plots may vary from the floor plans shown. Please check individual plot details with our sales team.





Leaside

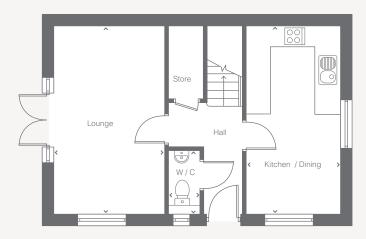
3 Bedroom

Ground Floor

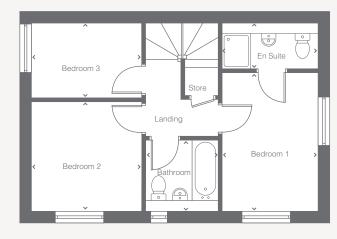
Kitchen / Dining	5190 x 2530	17'0" x 8'4"
Lounge	5190 x 3060	17'0" x 10'1"
WC	870 x 1755	2'10" x 5'9"

First Floor

Bedroom 1	2590 x 3770	8'6" x 12'4"
En suite	2590 x 1260	8'6" x 4'2"
Bedroom 2	3075 x 2990	10'1" x 9'10"
Bedroom 3	3110 x 2100	10'2" x 6'11"
Bathroom	1960 x 1920	6'5" x 6'4"



Ground Floor



First Floor

Please note: >

Denotes points between which measurements are given.

Dimensions stated are within 50mm (2") but should not be used as a basis for furnishings, furniture or appliance spaces etc. Dimensions for such purposes must be verified against actual site measurements. Please note the handing of plots may vary from the floor plans shown. Please check individual plot details with our sales team.





Donley

3 Bedroom

Ground Floor

Kitchen / Dining	4150 x 3190 (min)	13'7" x 10'6" (min)
Lounge	3095 x 4660 (min)	10'2" x 15'4" (min)
WC	890 x 1750 (min)	2'11" x 5'9" (min)

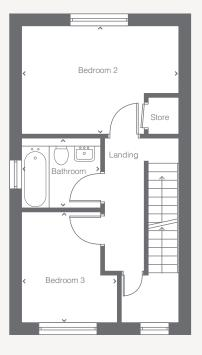
First Floor

Bedroom 2	4140 x 2850 (min)	13'7" x 9'4" (min)
Bedroom 3	2050 x 2870 (min)	6'9" x 9'5" (min)
Bathroom	2080 x 1910 (min)	6'9" x 6'3" (min)

Second Floor

Bedroom 1	4140 x 4610 (min)	13'7" x 15'2" (min)
En Suite	1940 x 1710 (min)	6'4" x 5'7" (min)







Ground Floor First Floor Second Floor

Please note: >

Denotes points between which measurements are given.

Dimensions stated are within 50mm (2") but should not be used as a basis for furnishings, furniture or appliance spaces etc. Dimensions for such purposes must be verified against actual site measurements. Please note the handing of plots may vary from the floor plans shown. Please check individual plot details with our sales team.





Lansdown

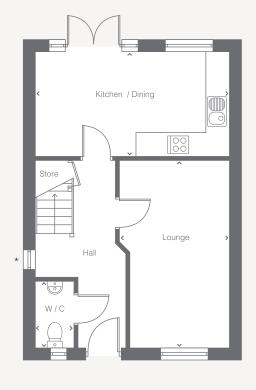
3 Bedroom

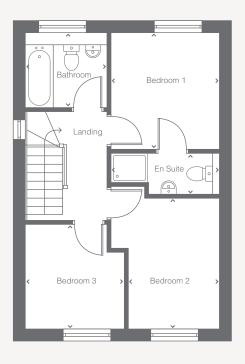
Ground Floor

Kitchen / Dining	4975 x 2800 (min)	16'4" x 9'2" (min)
Lounge	2760 x 4950 (min)	8'9" x 16'3" (min)
WC	950 x 1700 (min)	3'1" x 5'7" (min)

First Floor

Bedroom 1	2990 x 3130 (min)	9'6" x 10'3" (min)
En suite	2960 x 1110 (min)	8'9" x 3'7" (min)
Bedroom 2	2530 x 3440 (min)	8'4" x 11'3" (min)
Bedroom 3	2480 x 2660 (min)	8'2" x 8'9" (min)
Bathroom	2010 x 1710 (min)	6'7" x 5'7" (min)





Ground Floor First Floor

Please note: >

Denotes points between which measurements are given.

Dimensions stated are within 50mm (2") but should not be used as a basis for furnishings, furniture or appliance spaces etc. Dimensions for such purposes must be verified against actual site measurements. Please note the handing of plots may vary from the floor plans shown. Please check individual plot details with our sales team.



^{*} Gable windows only to plot 37 and 40



Osbourne

4 Bedroom

Ground Floor

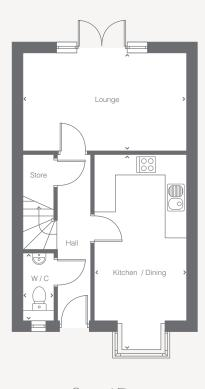
Kitchen / Dining	2540 x 4930	9'6" x 16'2"
Lounge	4780 x 2820	15'8" x 9'3"
WC	790 x 1920	2'7" x 6'4"

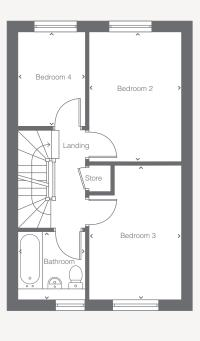
First Floor

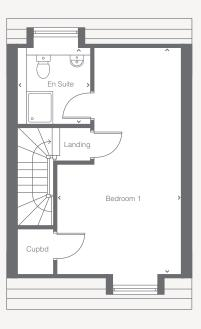
Bedroom 2	2480 x 3950	8'2" x 12'11"
Bedroom 3	2660 x 3820	8'9" x 12'6"
Bedroom 4	2254 x 2863	7'4" x 9'4"
Bathroom	1980 x 1930	6'6" x 6'4"

Second Floor

Bedroom 1	3710 x 6800	12'2" x 22'4"
En suite	2040 x 1165	6'8" x 3'10"







Ground Floor

First Floor

Second Floor

Please note: >

Denotes points between which measurements are given.

Dimensions stated are within 50mm (2") but should not be used as a basis for furnishings, furniture or appliance spaces etc. Dimensions for such purposes must be verified against actual site measurements. Please note the handing of plots may vary from the floor plans shown. Please check individual plot details with our sales team.



Lapford

4 Bedroom

Ground Floor

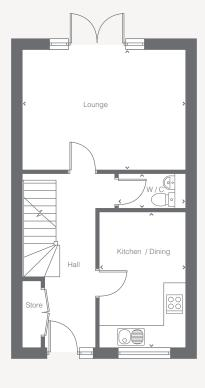
Kitchen / Dining	2560 x 3810	8'5" x 12'6"
Lounge	4900 x 3880	16'1" x 12'9"
WC	1170 x 1970	3'10" x 6'6"

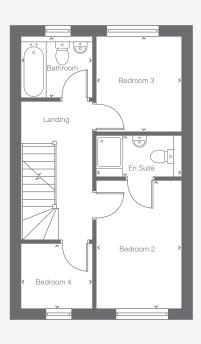
First Floor

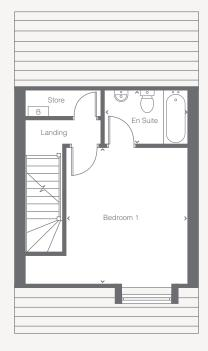
Bedroom 2 2610 x 3810 8'67" x 12'6" En suite 1200 x 1615 3'11" x 15'4" Bedroom 3 2615 x 3070 8'7" x 10'1" Bedroom 4 2185 x 1945 7'2" x 6'5"	
Bathroom 1958 x 2185 6'5" x 7'2"	

Second Floor

Bedroom 1	3655 x 4900	8'9" x 16'1"
En suite	2470 x 1915	8'1" x 6'3"







Ground Floor

First Floor

Second Floor

Please note: >

Denotes points between which measurements are given.

Dimensions stated are within 50mm (2") but should not be used as a basis for furnishings, furniture or appliance spaces etc. Dimensions for such purposes must be verified against actual site measurements. Please note the handing of plots may vary from the floor plans shown. Please check individual plot details with our sales team.



Liverpool Street, Pendleton M5 4BJ

T: 0161 516 3253



